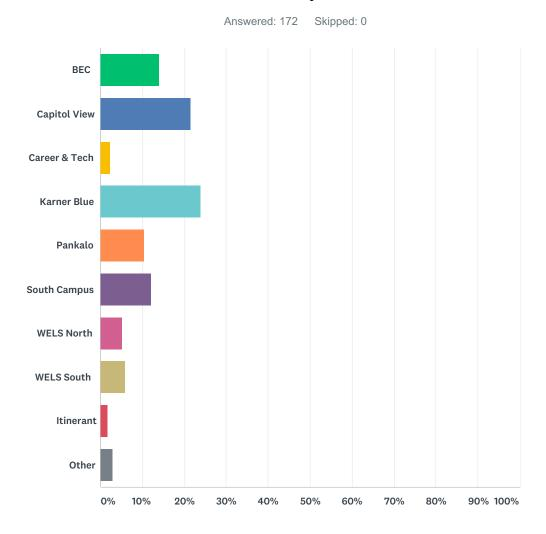
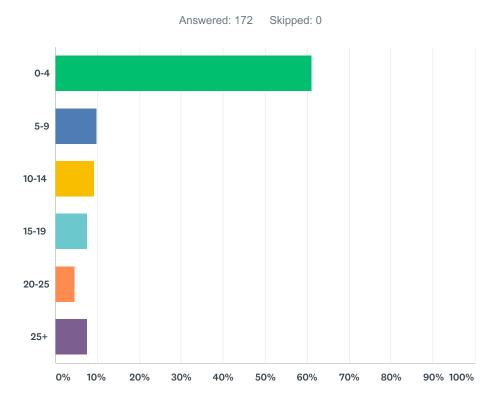
Q1 What site do you work at?



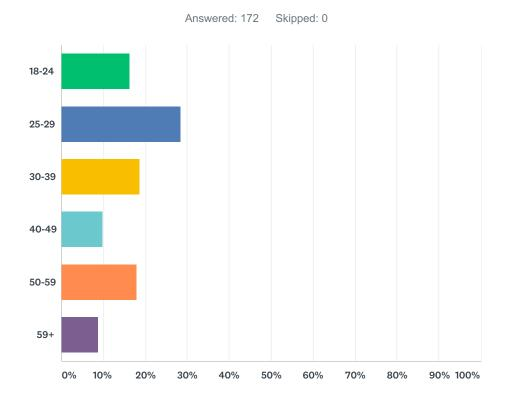
ANSWER CHOICES	RESPONSES	
BEC	13.95%	24
Capitol View	21.51%	37
Career & Tech	2.33%	4
Karner Blue	23.84%	41
Pankalo	10.47%	18
South Campus	12.21%	21
WELS North	5.23%	9
WELS South	5.81%	10
Itinerant	1.74%	3
Other	2.91%	5
TOTAL		172

Q2 How many years have you worked for the district?



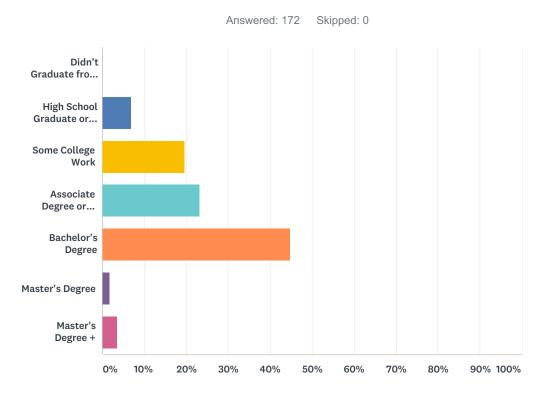
ANSWER CHOICES	RESPONSES	
0-4	61.05%	105
5-9	9.88%	17
10-14	9.30%	16
15-19	7.56%	13
20-25	4.65%	8
25+	7.56%	13
TOTAL		172

Q3 How old are you?



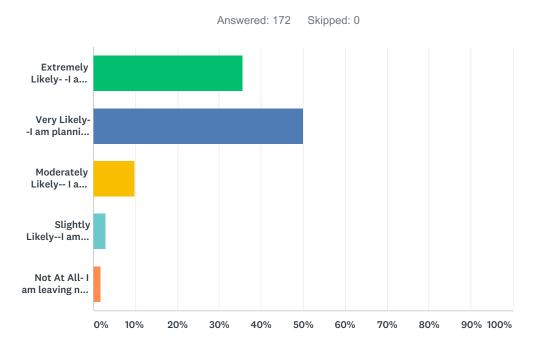
ANSWER CHOICES	RESPONSES	
18-24	16.28%	28
25-29	28.49%	49
30-39	18.60%	32
40-49	9.88%	17
50-59	18.02%	31
59+	8.72%	15
TOTAL		172

Q4 What is your highest education level?



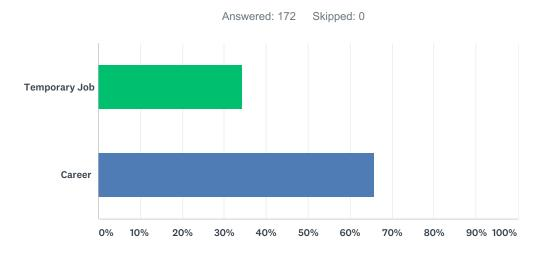
ANSWER CHOICES	RESPONSES	
Didn't Graduate from High School	0.00%	0
High School Graduate or Equivalent	6.98%	12
Some College Work	19.77%	34
Associate Degree or Equivalent	23.26%	40
Bachelor's Degree	44.77%	77
Master's Degree	1.74%	3
Master's Degree +	3.49%	6
TOTAL		172

Q5 How likely are you to continue your employment with the district?



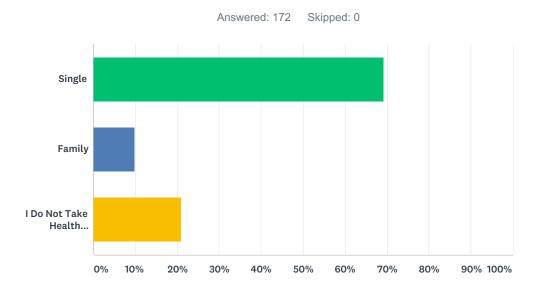
ANSWER CHOICES	RESPONSE	S
Extremely LikelyI am not going anywhere.	35.47%	61
Very LikelyI am planning to stay; however, if the perfect job presented itself, then I would go.	50.00%	86
Moderately Likely I am only staying if I can't find another job.	9.88%	17
Slightly LikelyI am actively looking for another job.	2.91%	5
Not At All- I am leaving no matter what.	1.74%	3
TOTAL		172

Q6 Do you consider being an education assistant for the district a temporary job or a career?



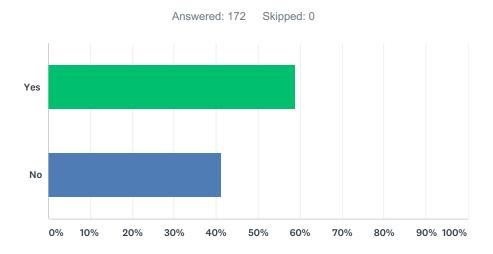
ANSWER CHOICES	RESPONSES	
Temporary Job	34.30%	59
Career	65.70%	113
TOTAL		172

Q7 What type of health insurance do you take from the district?



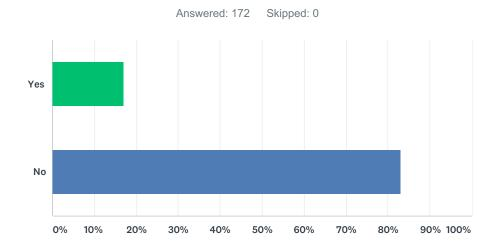
ANSWER CHOICES	RESPONSES	
Single	69.19%	119
Family	9.88%	17
I Do Not Take Health Insurance from the District	20.93%	36
TOTAL		172

Q8 Would you take family health insurance from the district if it was more affordable?



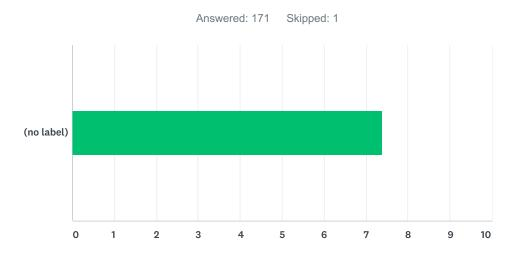
ANSWER CHOICES	RESPONSES	
Yes	58.72%	101
No	41.28%	71
TOTAL		172

Q9 Would you be willing to take less of an increase in salary in order to increase the district's contribution to family health insurance?



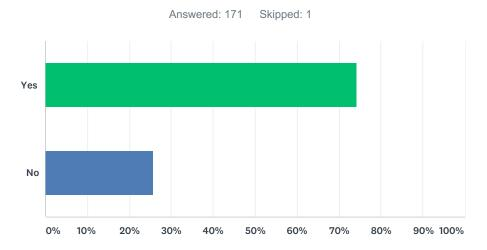
ANSWER CHOICES	RESPONSES	
Yes	16.86%	29
No	83.14%	143
TOTAL		172

Q10 On a scale from 0 to 10 (0 being totally unsafe to 10 being completely safe), how safe do you feel at work?



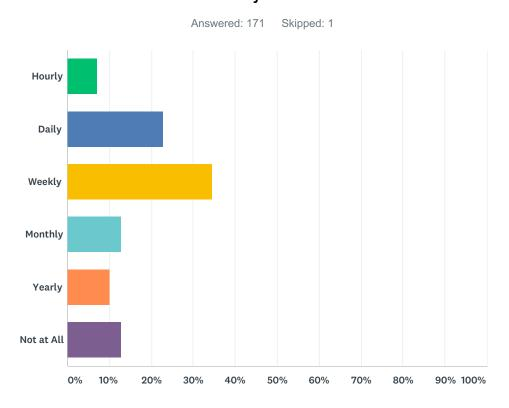
	0	1	2	3	4	5	6	7	8	9	10	TOTAL	WEIGHTED AVERAGE
(no label)				5.26% 9		11.70% 20		19.30% 33	19.88% 34	13.45% 23	5.85% 10	171	7.38

Q11 Have you experienced physical violence on the job this year?



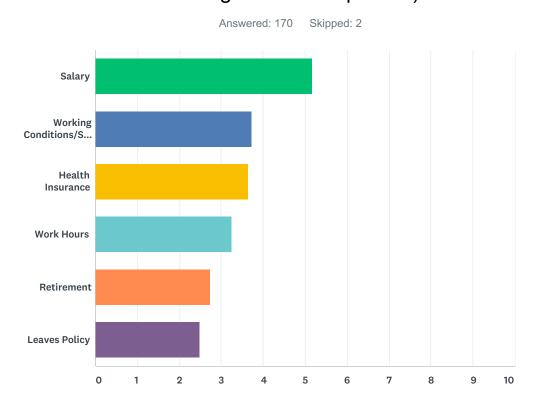
ANSWER CHOICES	RESPONSES	
Yes	74.27%	127
No	25.73%	44
TOTAL		171

Q12 What best describes how often you experience physical violence on the job?



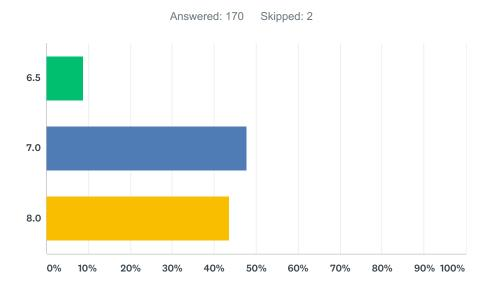
ANSWER CHOICES	RESPONSES	
Hourly	7.02%	12
Daily	22.81%	39
Weekly	34.50%	59
Monthly	12.87%	22
Yearly	9.94%	17
Not at All	12.87%	22
TOTAL		171

Q13 What is most important to you (rank from 1 being the most important to 6 being the least important)?



	1	2	3	4	5	6	TOTAL	SCORE
Salary	58.24%	22.94%	7.65%	4.12%	1.76%	5.29%		
	99	39	13	7	3	9	170	5.16
Working Conditions/Safety	18.82%	17.65%	21.18%	15.29%	14.12%	12.94%		
	32	30	36	26	24	22	170	3.73
Health Insurance	11.76%	17.65%	25.29%	22.94%	13.53%	8.82%		
	20	30	43	39	23	15	170	3.65
Work Hours	6.47%	21.76%	19.41%	15.29%	15.88%	21.18%		
	11	37	33	26	27	36	170	3.24
Retirement	1.18%	12.35%	17.06%	21.76%	24.71%	22.94%		
	2	21	29	37	42	39	170	2.75
Leaves Policy	3.53%	7.65%	9.41%	20.59%	30.00%	28.82%		
	6	13	16	35	51	49	170	2.48

Q14 How many hours would you like the work day to be?



ANSWER CHOICES	RESPONSES	
6.5	8.82%	5
7.0	47.65% 83	1
8.0	43.53%	4
TOTAL	170)

Q15 Is there a specific area of our current contract that you would like to see changed? Please include Article and Section numbers in your comment.

Answered: 48 Skipped: 124

Q16 Additional Comments

Answered: 49 Skipped: 123